

Year: 2012

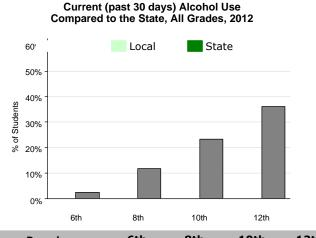
Grade: 6

Gender: Both

Number of Students Surveyed: 61

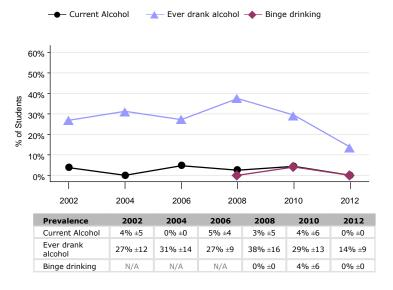
Background:

- Alcohol is implicated in nearly a third of youth traffic fatalities. It is also associated with violence, suicide, educational failure, and sexual activity.
- Contrary to earlier beliefs, recent research shows that alcohol can affect the developing adolescent brain.
- Most kids find it easy to get alcohol from friends, at parties, or from home.

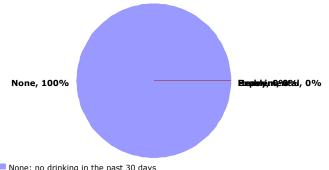


Prevalence	6th	8th	10th	12th
Local	$0\% \pm 0$	N/G	N/G	N/G
State	3% ±0	$12\% \ \pm 1$	23% ±2	36% ±2

Current Alcohol Use Trends, Grade 6

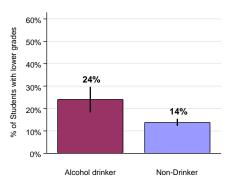


Level of Alcohol Use Grade 6, 2012



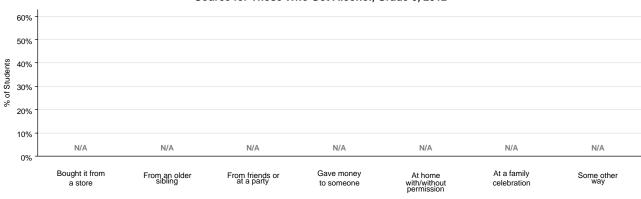
None: no drinking in the past 30 days Experimental: 1-2 days drinking, and no binge drinking Heavy: 3-5 days drinking, and/or one binge Problem: 6+ days drinking, and/or 2+ binges

Statewide Relationship between Lower Grades and Alcohol Use Grade 6, 2012



Statewide, 6th graders who drink alcohol are more likely to get lower grades in school (C's, D's or F's) compared to those who don't drink.

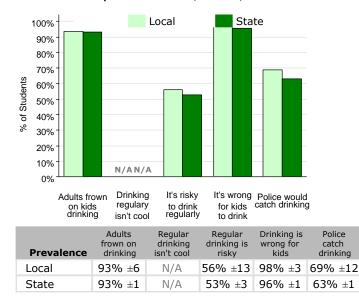
Source for Those Who Got Alcohol, Grade 6, 2012

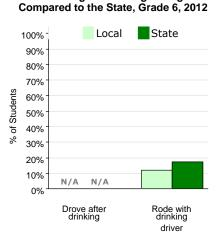




Current Alcohol Use for Sherwood Elementary (Edmonds School District), page 2 of 2

Youth Perceptions about Alcohol Compared to the State, Grade 6, 2012





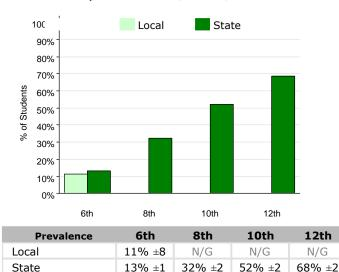
Drinking and Driving/Riding

Prevalence	Drove after drinking	Rode with drinking driver
Local	N/A	12% ±8
State	N/A	$18\% \pm 1$

Received Anti-Alcohol Messages Compared to the State, Grade 6, 2012



Youth Perception that Alcohol is Easy to Get Compared to the State, Grade 6, 2012



For More Information:

- Parents, schools, kids, and communities can work together to keep youth safe. To see a list of prevention organizations in your county, go to the Start Talking Now website: www.starttalkingnow.org.
- For free guides on preventing alcohol and other drug use, call the ADAI Clearinghouse at the University of Washington: 206-221-8325, or adaiclearinghouse.org.
- · Parents can find prevention tips at The Partnership at DrugFree.org website: www.drugfree.org
- For 24 hour help for mental health, substance abuse and problem gambling, call 1-866-789-1511 or visit www.waRecoveryHelpLine.org

Prevalence is displayed with 95% confidence intervals (as \pm or black bar |)



Asthma for Sherwood Elementary (Edmonds School District)

Year: 2012

Grade: 6

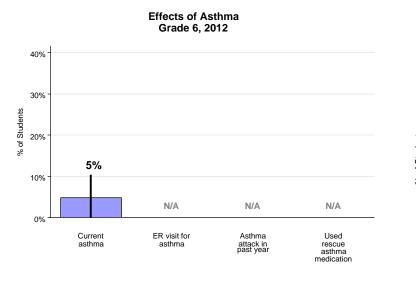
Gender: Both

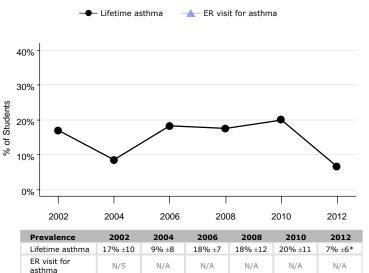
Number of Students Surveyed: 61

Background:

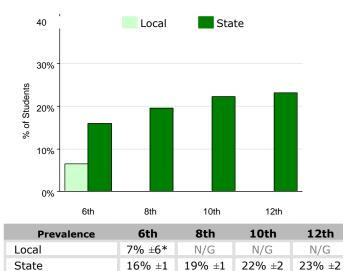
· Youth who smoke are more likely to have asthma.

· Asthma is a lung disease that causes trouble with breathing, usually in episodes called attacks. An attack can be triggered by exercise, exposure to smoke, mold, allergens like pet dander, and air pollution such as diesel exhaust.





Lifetime Asthma Compared to the State, All Grades, 2012



All youth with asthma should have a written asthma action plan to follow in the event of an attack.

Asthma can be controlled by avoidance of asthma triggers, regular health care visits, compliance with medication schedules, and maintaining appropriate weight.

For More Information:

- Visit the Asthma Program's website at:www.doh.wa.gov
- · Washington Asthma Initiative's website at: www.alaw.org/asthma/washington_asthma_initiative

Prevalence is displayed with 95% confidence intervals (as \pm or black bar |) *indicates a significant change from the previous year or a significant difference between state and local results, p<0.05

Washington HYS results generated at AskHYS.net on 06-19-2013

Missing codes: S = result suppressed due to insufficient reporting from students of schools; N/P = location did not participate in the survey this year; N/G = grade not available; N/S = question was not surveyed this year; N/A = question was not asked of this grade; NB/G = this gender was not at this location

Asthma Trends, Grade 6



Community Risk Factors for Sherwood Elementary (Edmonds School District)

Year: 2012

Gender: Both

Number of Students Surveyed:

61

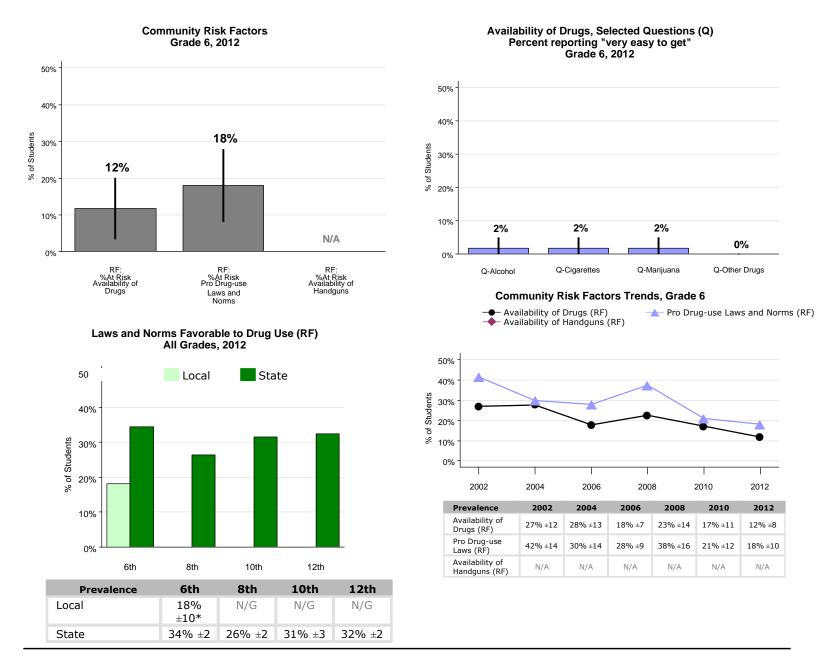
Background:

- · Research shows that the risk factors measured by the Healthy Youth Survey are linked to adolescent substance use, delinquency, violence, school dropout, and other risky health behaviors.
- . The more risk factors a youth is exposed to, the more likely it is that she or he will engage in problem behaviors.

For More Information:

- · Parents, schools, kids, and communities can work together to keep youth safe. To see a list of prevention organizations in your county, go to the Start Talking Now website: www.starttalkingnow.org.
- For free guides on preventing alcohol and other drug use, call the ADAI Clearinghouse at the University of Washington: 206-221-8325, or adaiclearinghouse.org.
- · Parents can find prevention tips at The Partnership at DrugFree.org website: www.drugfree.org

Grade: 6



Prevalence is displayed with 95% confidence intervals (as \pm or black bar |) *indicates a significant change from the previous year or a significant difference between state and local results, p<0.05

Missing codes: S = result suppressed due to insufficient reporting from students of schools; N/P = location did not participate in the survey this year; N/G = grade not available; N/S = question was not surveyed this year; N/A = question was not asked of this grade; NB/G = this gender was not at this location

Washington HYS results generated at AskHYS.net on 06-19-2013



Current Substance Use for Sherwood Elementary (Edmonds School District)

Year: 2012

Grade: 6

Gender: Both

Number of Students Surveyed:

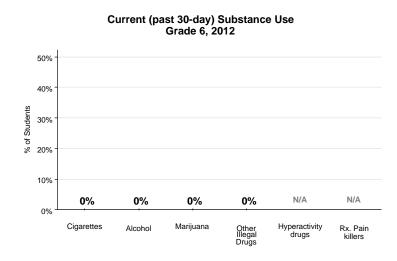
61

Background:

- · Parents are the primary influence on their children's decision to use alcohol, tobacco, and other drugs.
- · Brain development continues into the early twenties. The growing brain is more vulnerable to long-term impact from alcohol and other drugs.

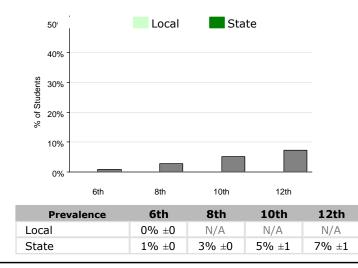
For More Information:

- · Parents, schools, kids, and communities can work together to keep youth safe. To see a list of prevention organizations in your county, go to the Start Talking Now website: www.starttalkingnow.org.
- For free guides on preventing alcohol and other drug use, call the ADAI Clearinghouse at the University of Washington: 206-221-8325, or adaiclearinghouse.org.
- · Parents can find preventative tips at the Start Talking Now website, and www.drugfree.org.
- · For 24 hour help for mental health, substance abuse and problem gambling, call 1-866-789-1511 or visit www.waRecoveryHelpLine.org



Current Substance Use Trends, Grade 6 Cigarettes Alcohol Marijuana Other illegal drugs 50% 40% % of Students 30% 20% 10% 0% 2002 2004 2006 2008 2010 2012 2010 2012 Prevalence 2002 2004 2006 2008 Cigarettes 2% ±4 0% ±0 1% ±2 0% ±0 $0\% \ \pm 0$ 0% ±0 4% ±5 0% ±0 5% ±4 3% ±5 4% ±6 0% ±0 Alcohol Marijuana 4% ±5 0% ±0 1% ±2 0% ±0 4% ±6 0% ±0 Other illegal

Current Illegal Drug Use (*Drugs other than Alcohol, Tobacco or Marijuana) Compared to the State, All Grades, 2012



Statewide Relationship between Lower Grades and Illegal Drug Use* (*Drugs other than Alcohol, Tobacco or Marijuana) Grade 6, 2012

N/A

N/A

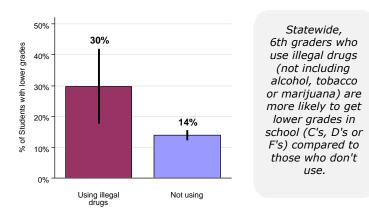
0% ±0

0% ±0

N/A

N/S

drugs



Prevalence is displayed with 95% confidence intervals (as \pm or black bar |) *indicates a significant change from the previous year or a significant difference between state and local results, p<0.05

Washington HYS results generated at AskHYS net on 06-19-2013



Dietary Behaviors for Sherwood Elementary (Edmonds School District)

Year: 2012

Grade: 6

- Gender: Both
- Number of Students Surveyed:

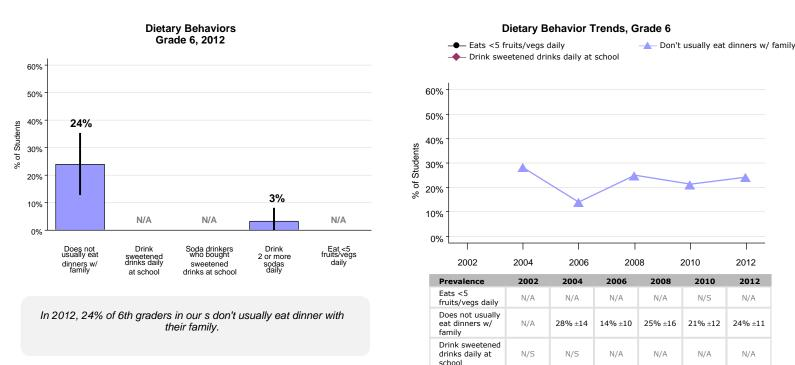
61

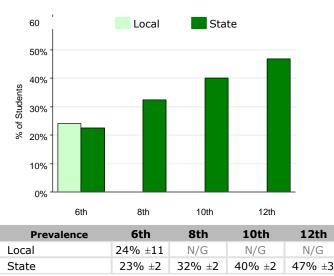
Background:

- · A nutritious diet can reduce major risk factors for chronic disease such as obesity, high blood pressure, and high blood cholesterol.
- · Poor nutrition has the potential to affect the growth, development, health status and academic achievement of children and adolescents.
- · Individual food choices are made within the context of the family and the community.
- In order to be able to choose a nutritious diet, an affordable supply of health-promoting foods must be available.

For More Information:

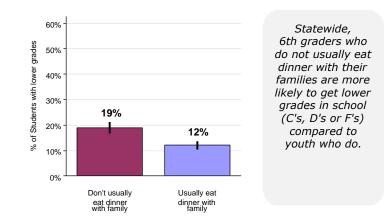
Visit the Washington State Healthy Eating Active Living Program website: www.doh.wa.gov





Does Not Usually Eat Dinners with Family Compared to the State, All Grades, 2012

Statewide **Relationship between Lower Grades** and Usually Eating Dinner with Family Grade 6, 2012



Prevalence is displayed with 95% confidence intervals (as \pm or black bar |) *indicates a significant change from the previous year or a significant difference between state and local results, p<0.05

Washington HYS results generated at AskHYS.net on 06-19-2013



Family Protective Factors for Sherwood Elementary (Edmonds School District)

Year: 2012

Grade: 6

Gender: Both

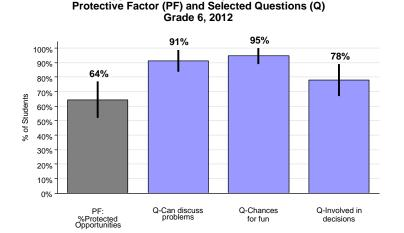
Number of Students Surveyed: 61

Background:

- · Children who are attached to positive families are less likely to develop problems in adolescence.
- When parents set clear and healthy standards for children's behavior, when they are widely and consistently supported, and when the consequences for not following the standards are consistent, young people are more likely to make healthy choices.

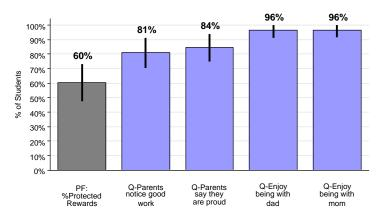
For More Information:

- · Parents, schools, kids, and communities can work together to keep youth safe. To see how State and local partners are addressing these issues, see listings on the AskHYS homepage.
- For free guides on preventing alcohol and other drug use, call the ADAI Clearinghouse at the University of Washington: 206-221-8325, or adaiclearinghouse.org.
- · For non-State resources, parents can go to www.drugfree.org.

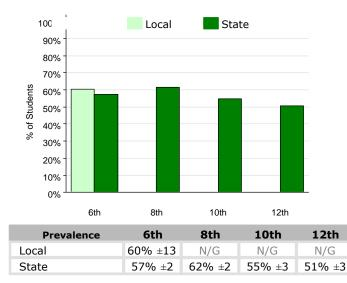


Opportunities for Family Involvement

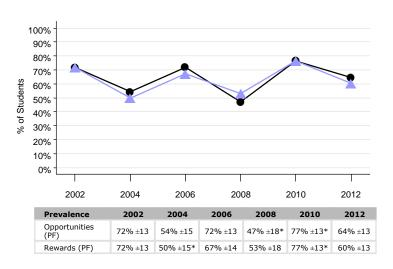
Rewards for Family Involvement Protective Factor (PF) and Selected Questions (Q) Grade 6, 2012



Rewards for Family Involvement Protective Factor (PF), All Grades, 2012



Family Protective Factor Trends, Grade 6 — Opportunities (PF) 🔥 Rewards (PF)



Prevalence is displayed with 95% confidence intervals (as \pm or black bar |) *indicates a significant change from the previous year or a significant difference between state and local results, p<0.05

Washington HYS results generated at AskHYS.net on 06-19-2013



Bullying and Harassment for Sherwood Elementary (Edmonds School District)

Year: 2012

Grade: 6

Gender: Both

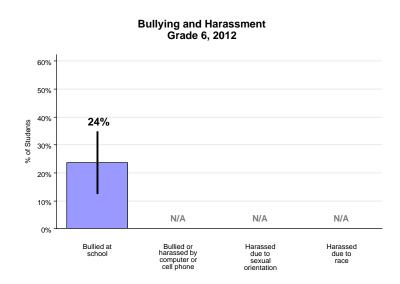
Number of Students Surveyed:

Background:

- All Washington schools must implement model policies and procedures that prohibit harassment, intimidation and bullying.
- · Bullying is when an aggressor says or does nasty or unpleasant things to a targeted student. It is also bullying when targeted students are teased repeatedly in ways they don't like.
- · Students who report being bullied also report getting lower grades in school.
- · Researchers have identified evidence-based programs that reduce bullying and build positive school climates.

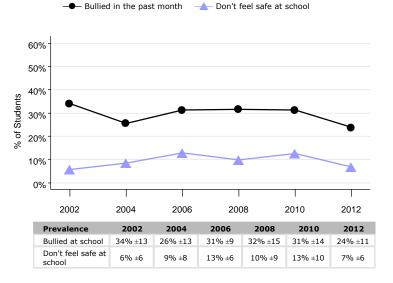
For More Information:

• School Safety Center, sponsored by the Office of Superintendent of Public Instruction at: www.k12.wa.us/safetycenter.

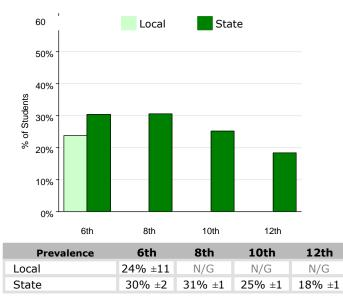


Bullying and Harassment Trends, Grade 6

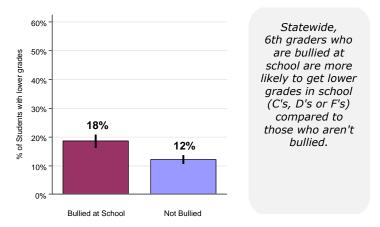
61



Bullied in Past Month Compared to the State/All Grades, 2012



Statewide **Relationship between Lower Grades and Bullying** Grade 6, 2012



Prevalence is displayed with 95% confidence intervals (as \pm or black bar |) *indicates a significant change from the previous year or a significant difference between state and local results, p<0.05

Washington HYS results generated at AskHYS.net on 06-19-2013



Current Marijuana Use for Sherwood Elementary (Edmonds School District)

Year: 2012

Gender: Both Grade: 6

Number of Students Surveyed:

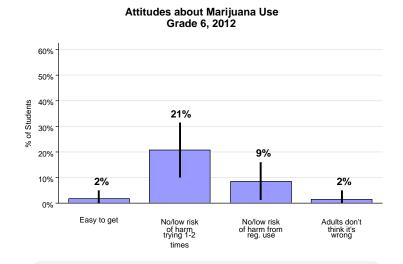
Current Use

Background:

- · Smoking marijuana affects neuropsychological functioning, such as hand-eye coordination, reaction time, and memory.
- · Marijuana potency appears to have increased over time.
- · The earlier someone starts using marijuana, the greater their vulnerability to addiction and psychiatric disorders.

For More Information:

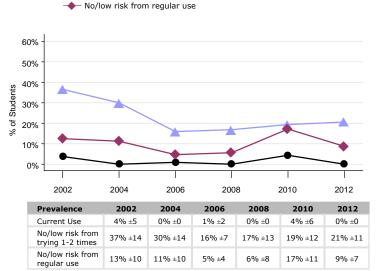
- · Parents, schools, kids, and communities can work together to keep youth safe. To see a list of prevention organizations in your county, go to the Start Talking Now website: www.starttalkingnow.org.
- For free guides on preventing alcohol and other drug use, call the ADAI Clearinghouse at the University of Washington: 206-221-8325, or adaiclearinghouse.org
- · Parents can find prevention tips at The Partnership at DrugFree.org website: www.drugfree.org
- For 24 hour help for mental health, substance abuse and problem gambling, call 1-866-789-1511 or visit www.waRecoveryHelpLine.org

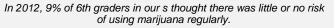


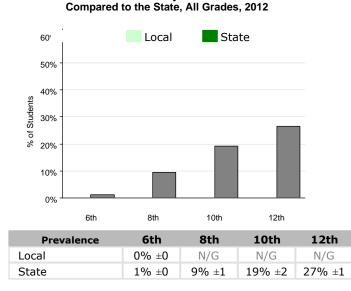
Current Marijuana Use and Perception of Harm Trends Grade 6

61

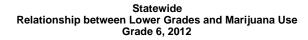
— No/low risk from trying 1-2 times

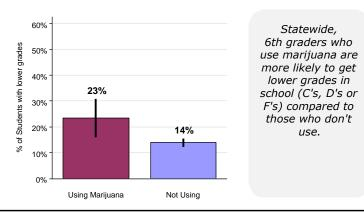






Current Marijuana Use





Prevalence is displayed with 95% confidence intervals (as \pm or black bar |) *indicates a significant change from the previous year or a significant difference between state and local results, p<0.05

Washington HYS results generated at AskHYS.net on 06-19-2013



Peer-Individual Risk Factors for Sherwood Elementary (Edmonds School District)

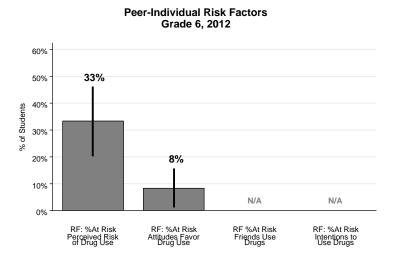
Year: 2012

Gender: Both

Number of Students Surveyed: 61

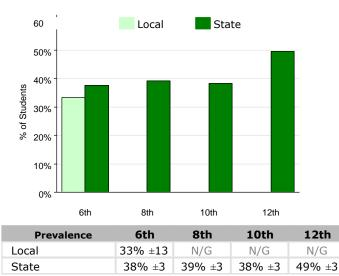
Background:

- · Research shows that the risk factors measured by the Healthy Youth Survey are linked to adolescent substance use, delinquency, violence, school dropout, and other risky health behaviors.
- · The attitudes kids have about drug use strongly influence the likelihood they will use drugs. Families and communities should model health attitudes and choices.

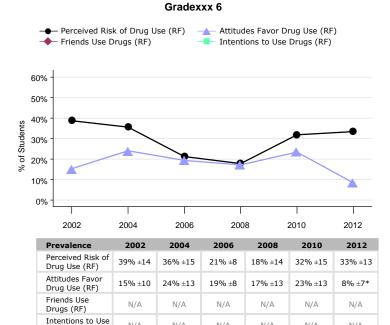


Grade: 6

In 2012, 8% of 6th graders in our s were at risk for favorable attitudes towards drugs.



Perceived Risk of Drug Use (RF) Compared to the State, All Grades, 2012



N/A

N/A

Peer-Individual Risk Factor Trends

From 2010 to 2012, there has been no change in the perceived risk of drug use among 6th graders in our s.

N/A

N/A

N/A

N/A

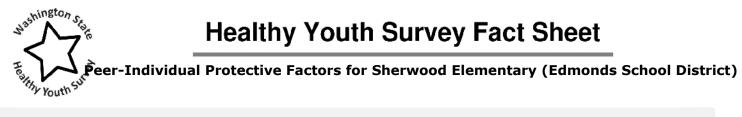
For More Information:

Drugs (RF)

- Parents, schools, kids, and communities can work together to keep youth safe. To see how State and local partners are addressing these issues, see listings on the www.AskHYS.net homepage.
- · For free guides on preventing alcohol and other drug use, call the ADAI Clearinghouse at the University of Washington: 206-221-8325, or adaiclearinghouse.org.
- · For non-State resources, parents can go to www.drugfree.org.

Prevalence is displayed with 95% confidence intervals (as \pm or black bar |) *indicates a significant change from the previous year or a significant difference between state and local results, p<0.05

Washington HYS results generated at AskHYS net on 06-19-2013



Year: 2012

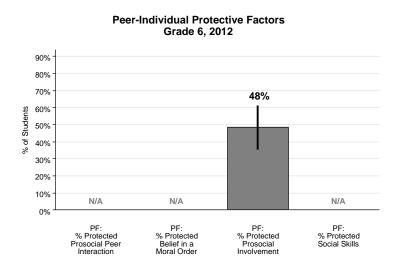
Grade: 6

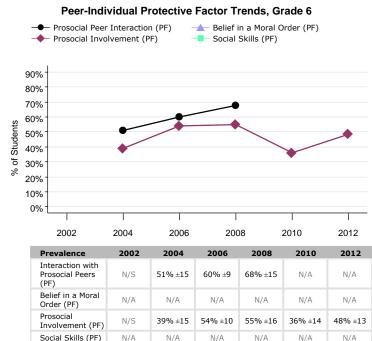
Gender: Both

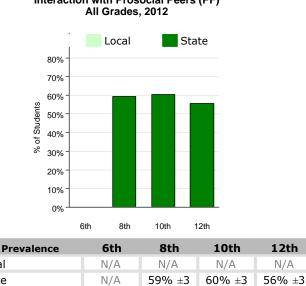
Number of Students Surveyed: 61

Background:

- · Kids are strongly influenced by their peers. Parents need to know who their children's friends are, where they are and what they are doing.
- · Kids who have skills and opportunities to be involved in prosocial activities are less likely to engage in risky behaviors.







Interaction with Prosocial Peers (PF)

For More Information:

- · Parents, schools, kids, and communities can work together to keep youth safe. To see a list of prevention organizations in your county, go to the Start Talking Now website: www.starttalkingnow.org
- For free guides on preventing alcohol and other drug use, call the ADAI Clearinghouse at the University of Washington: 206-221-8325, or adaiclearinghouse.org.
- · Parents can find prevention tips at The Partnership at DrugFree.org website: www.drugfree.org

Local

State

Prevalence is displayed with 95% confidence intervals (as \pm or black bar |) *indicates a significant change from the previous year or a significant difference between state and local results, p<0.05

Washington HYS results generated at AskHYS net on 06-19-2013

Missing codes: S = result suppressed due to insufficient reporting from students of schools; N/P = location did not participate in the survey this year; N/G = grade not available; N/S = question was not surveyed this year; N/A = question was not asked of this grade; NB/G = this gender was not at this location

12th

N/A



Physical Activity for Sherwood Elementary (Edmonds School District)

Year: 2012

Grade: 6

Gender: Both

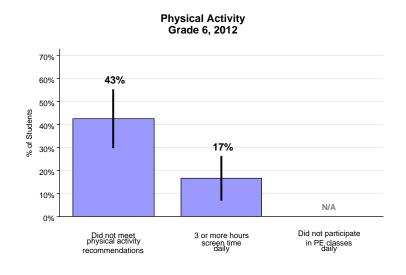
Number of Students Surveyed: 61

Background:

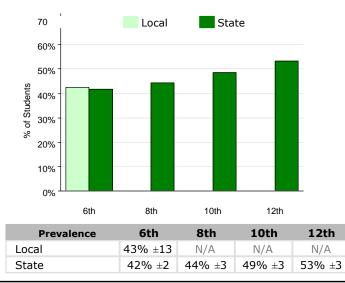
- · Regular physical activity reduces rates of obesity and serious diseases, helps people maintain a healthy body weight and improves quality of life.
- The Dietary Guidelines for Americans and the National Association for Sport & Physical Education recommend that children and adolescents participate in at least 60 minutes of physical activity most days of the week, preferably daily.
- · One challenge to being more physically active is the amount of recreational screen time spent on sedentary activities such as watching TV, playing video games or using a computer for fun.
- · Many social and environmental factors influence the decision to be active. Successful strategies to promote physical activity include educating individuals and developing policies to create environments that support being physically active.

For More Information:

Visit the Washington State Healthy Eating Active Living Program website: www.doh.wa.gov



In 2012, 43% of 6th graders in our s did not meet the recommendations for 60 minutes of physical activity daily.

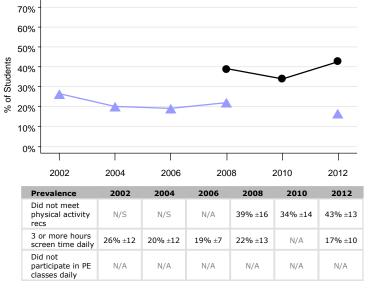



Did Not Meet Recommendations for Physical Activity Compared to the State, All Grades, 2012

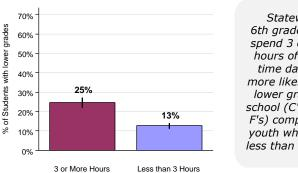
Physical Activity Trends, Grade 6

- Did not meet physical activity recs

- No PE classes daily







Statewide, 6th graders who spend 3 or more hours of screen time daily are more likely to get lower grades in school (C's, D's or F's) compared to youth who spend less than 3 hours.

— 3 or more hours screen time daily

Prevalence is displayed with 95% confidence intervals (as \pm or black bar |) *indicates a significant change from the previous year or a significant difference between state and local results, p<0.05

Washington HYS results generated at AskHYS net on 06-19-2013



School Protective Factors for Sherwood Elementary (Edmonds School District)

Year: 2012

Gender: Both

Number of Students Surveyed: 61

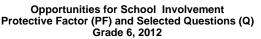
Background:

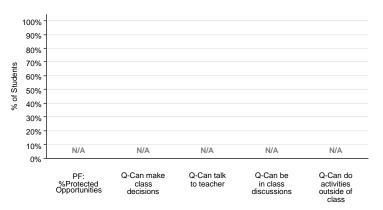
- · Research has identified a unique set of factors that protect youth from substance use, delinquency, violence, pregnancy, and school dropout.
- · Students that experience protective factors, such as opportunities and rewards for school involvement, are more protected from problems and more likely to be academically successful.
- · Researchers have identified best practice programs that can increase protective factors and build supportive school cultures.

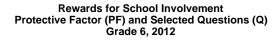
For More Information:

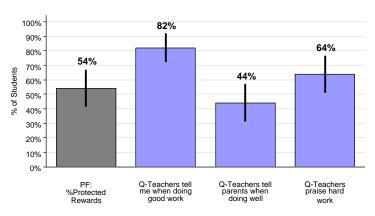
- · Information about supportive learning environments, sponsored by the Office of Superintendent of Public Instruction at: www.k12.wa.us/LearningTeachingSupport.
- · For information about the associations between Risk and Protective Factors and problem behaviors: www.oasas.ny.gov/prevention/documents/RiskProtFactors2011.pdf
- · For Risk and Protective Factor definitions: www.oasas.ny.gov/prevention/documents/RPFactorDictionary07.pdf
- · For local Risk Factor profiles: http://www.dshs.wa.gov/rda/research/Risk.shtm

Grade: 6

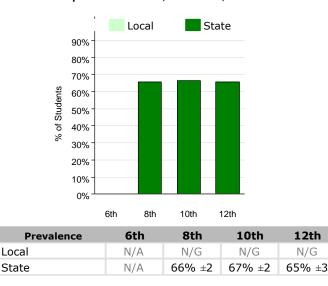




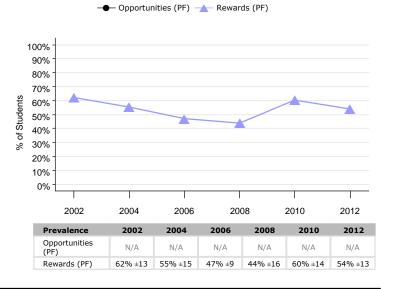




Opportunities for School Involvement Compared to the State, All Grades, 2012



School Protective Factor Trends, Grade 6



Prevalence is displayed with 95% confidence intervals (as \pm or black bar |) *indicates a significant change from the previous year or a significant difference between state and local results, p<0.05

Washington HYS results generated at AskHYS net on 06-19-2013



School Risk Factors for Sherwood Elementary (Edmonds School District)

Year: 2012

Grade: 6

Gender: Both

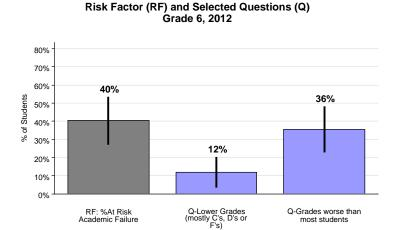
Number of Students Surveyed: 61

Background:

- · Research has identified a unique set of factors that put youth at risk for substance use, delinquency, violence, pregnancy, and school dropout.
- · Students that experience risk factors, such as academic failure and lack of commitment to school, are at greater risk of problems.
- Students in schools with high levels of risk and even moderate substance use are less likely to meet mathematics, reading and writing standards.
- · Researchers have identified best practice programs that can decrease risk factors and build supportive school culture.

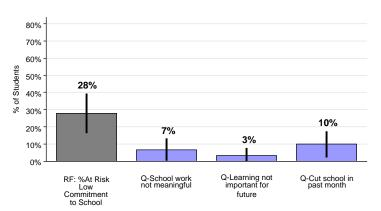
For More Information:

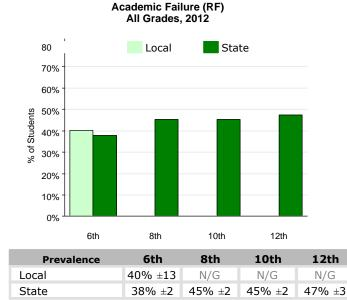
- · Information about supportive learning environments, sponsored by the Office of Superintendent of Public Instruction at: www.k12.wa.us/LearningTeachingSupport.
- · For information about the associations between Risk and Protective Factors and problem behaviors: www.oasas.ny.gov/prevention/documents/RiskProtFactors2011.pdf
- · For Risk and Protective Factor definitions: www.oasas.ny.gov/prevention/documents/RPFactorDictionary07.pdf
- For local Risk Factor profiles: http://www.dshs.wa.gov/rda/research/Risk.shtm



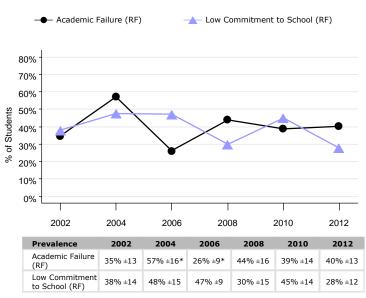
Academic Failure

Low Commitment to School Risk Factor (RF) and Selected Questions (Q) Grade 6, 2012





School Risk Factor Trends, Grade 6



Prevalence is displayed with 95% confidence intervals (as \pm or black bar |) *indicates a significant change from the previous year or a significant difference between state and local results, p<0.05

Washington HYS results generated at AskHYS net on 06-19-2013



Tobacco Use for Sherwood Elementary (Edmonds School District)

Year: 2012

Grade: 6

Gender: Both

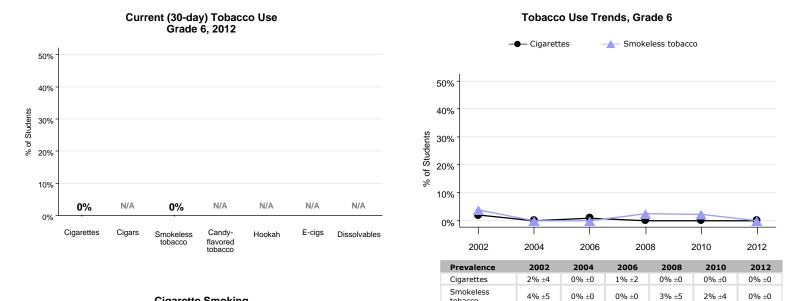
Number of Students Surveyed: 61

Background:

- · In Washington State, 40 youth start smoking cigarettes each day.
- One in three of all youth smokers will die prematurely from a smoking-caused disease.
- · Smoking is associated with the increased risk of drug use and low academic performance.

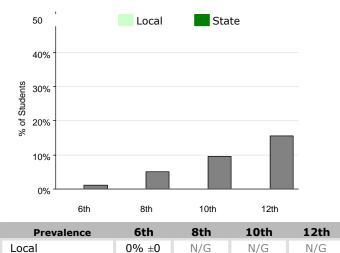
For More Information:

- The Washington State Department of Health funds a statewide tobacco prevention and control program to keep youth from beginning to use tobacco, to help people quit using tobacco, and to reduce exposure to secondhand smoke. Visit www.doh.wa.gov.
- For 24 hour help for mental health, substance abuse and problem gambling, call 1-866-789-1511 or visit www.waRecoveryHelpLine.org



tobacco

Cigarette Smoking Compared to the State, All Grades, 2012

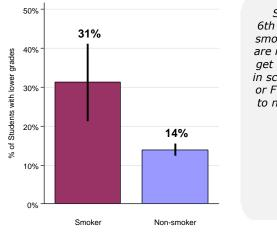


5% ±1

10% ±1

16% ±2





Statewide, 6th graders who smoke cigarettes are more likely to get lower grades in school (C's, D's or F's) compared to non-smokers.

State

Prevalence is displayed with 95% confidence intervals (as \pm or black bar |) *indicates a significant change from the previous year or a significant difference between state and local results, p<0.05

1% ±0

Washington HYS results generated at AskHYS.net on 06-19-2013



Unintentional Injury for Sherwood Elementary (Edmonds School District)

Year: 2012

Grade: 6

Gender: Both

Number of Students Surveyed:

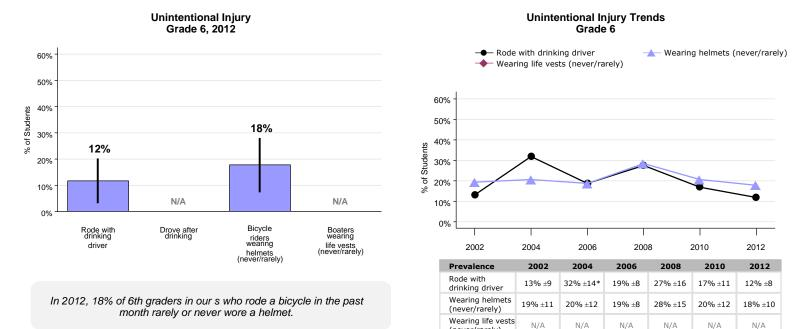
61

Background:

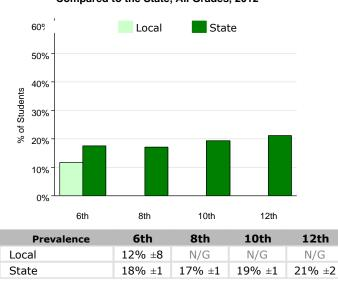
- · Unintentional injury is the leading cause of death among youth. Motor vehicle crashes are the most common cause.
- · Unintentional injuries are caused by behaviors such as drinking and driving, riding with a drinking driver, riding a bike or motorcycle without a helmet, or not wearing a life jacket.
- · Most unintentional injuries are not accidents because they can be prevented. Alcohol and other substances impair one's judgment and may contribute to injuries and even death.

For More Information:


Visit the Washington State Injury and Violence Prevention Website at: www.doh.wa.gov

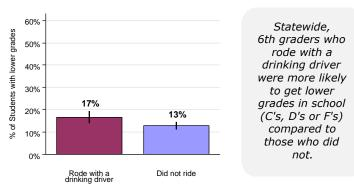


(never/rarely)



Rode with Drinking Driver Compared to the State, All Grades, 2012





Prevalence is displayed with 95% confidence intervals (as \pm or black bar |) *indicates a significant change from the previous year or a significant difference between state and local results, p<0.05

Washington HYS results generated at AskHYS net on 06-19-2013



folent Behaviors and School Safety for Sherwood Elementary (Edmonds School District)

Year: 2012

Gender: Both

Number of Students Surveyed: 61

Background:

- Washington schools are required to have a comprehensive school safety plan that includes: prevention, intervention, all-hazards/crisis response, and post crisis recovery (RCW 28A.320.125).
- Schools referral systems that encourage students to report threats will help prevent violent incidents.
- · Creating a supportive learning environment is critical for student academic achievement.

Grade: 6

· School safety requires the commitment of staff, students, parents and the community. Researchers have identified best practice programs that can address negative student behaviors and build positive school culture.

For More Information:

40

30%

10%

0%

6th

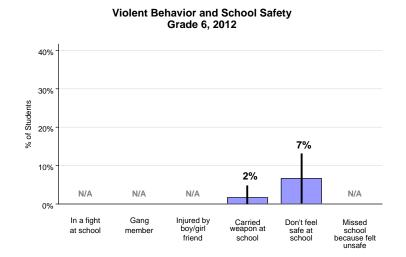
Prevalence

% of Students 20%

Local

State

- School Safety Center, sponsored by the Office of Superintendent of Public Instruction: www.k12.wa.us/safetycenter
- · Washington State Department of Health Injury and Violence Prevention Program website: www.doh.wa.gov



Carried a Weapon at School

Compared to the State, All Grades, 2012

Local

8th

6th

2% ±3

 $3\% \pm 0$

State

10th

8th

N/G

4% ±1

12th

12th

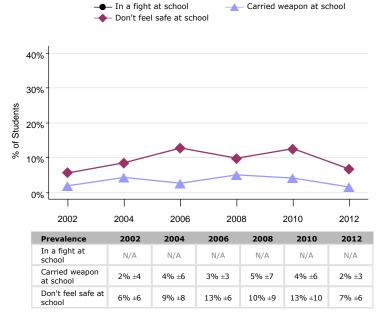
N/G 7% ±1

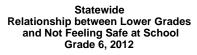
10th

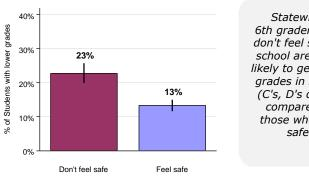
N/G

6% ±1

Violent Behavior and School Safety Trends, Grade 6







Statewide, 6th graders who don't feel safe at school are more likely to get lower grades in school (C's, D's or F's) compared to those who feel safe.

Prevalence is displayed with 95% confidence intervals (as \pm or black bar |) *indicates a significant change from the previous year or a significant difference between state and local results, p<0.05

Washington HYS results generated at AskHYS net on 06-19-2013