

Year: 2010

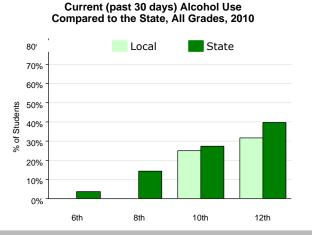
Grade: 10

Gender: Both

Number of Students Surveyed: 310

Background:

- Alcohol is implicated in nearly a third of youth traffic fatalities. It is also associated with violence, suicide, educational failure, and sexual activity.
- Contrary to earlier beliefs, recent research shows that alcohol can affect the developing adolescent brain.
- Most kids find it easy to get alcohol from friends, at parties, or from home.

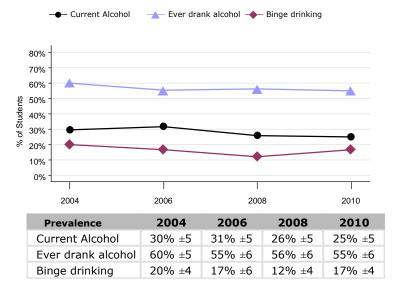


Prevalence	6th	8th	10th	12th
Local	N/G	N/G	25% ±5	32% ±6*
State	4% ±0	$14\% \ \pm 1$	$28\%\ \pm 2$	40% ±2

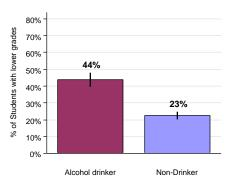
Level of Alcohol Use

Grade 10, 2010

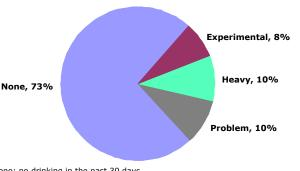
Current Alcohol Use Trends, Grade 10



Statewide Relationship between Lower Grades and Alcohol Use Grade 10, 2010

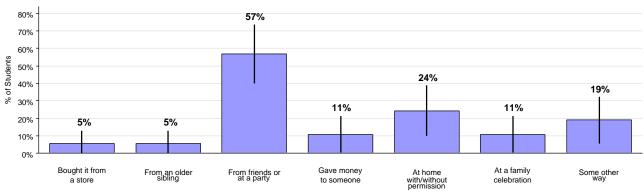


Statewide, 10th graders who drink alcohol are more likely to get lower grades in school (C's, D's or F's) compared to those who don't drink.



None: no drinking in the past 30 days Experimental: 1-2 days drinking, and no binge drinking Heavy: 3-5 days drinking, and/or one binge Problem: 6+ days drinking, and/or 2+ binges

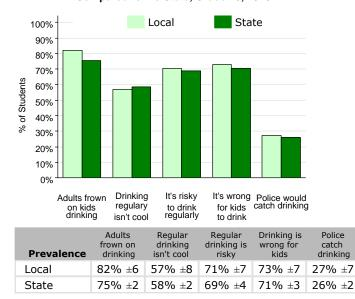
Source for Those Who Got Alcohol, Grade 10, 2010

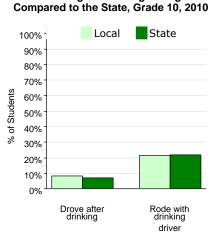




Gurrent Alcohol Use for Meadowdale High School (Edmonds School District), page 2 of 2

Youth Perceptions about Alcohol Compared to the State, Grade 10, 2010

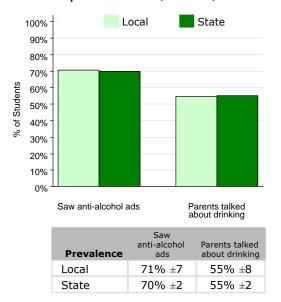




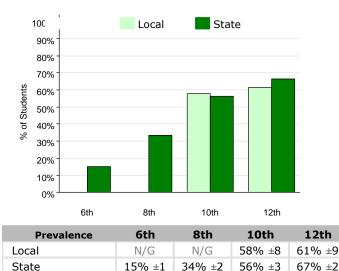
Drinking and Driving/Riding

Prevalence	Drove after drinking	Rode with drinking driver
Local	8% ±3	22% ±5
State	$7\% \pm 1$	22% ±2

Received Anti-Alcohol Messages Compared to the State, Grade 10, 2010



Youth Perception that Alcohol is Easy to Get Compared to the State, Grade 10, 2010



For More Information:

- Parents, schools, kids, and communities can work together to keep youth safe. To see a list of prevention organizations in your county, go to the Start Talking Now website: www.starttalkingnow.org.
- For free guides on preventing alcohol and other drug use, call the ADAI Clearinghouse at the University of Washington: 206-221-8325, or adaiclearinghouse.org.
- · Parents can find prevention tips at The Partnership at DrugFree.org website: www.drugfree.org
- For 24 hour help for mental health, substance abuse and problem gambling, call 1-866-789-1511 or visit www.waRecoveryHelpLine.org

Prevalence is displayed with 95% confidence intervals (as \pm or black bar |)



Asthma for Meadowdale High School (Edmonds School District)

Year: 2010

Grade: 10

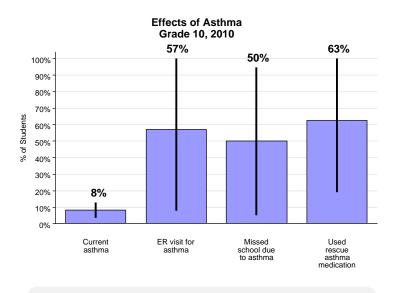
Gender: Both

Number of Students Surveyed:

310

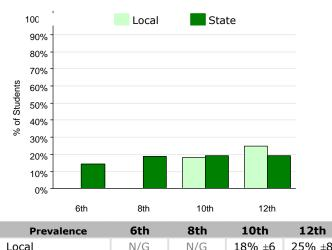
Background:

- · Youth who smoke are more likely to have asthma.
- · Asthma is a lung disease that causes trouble with breathing, usually in episodes called attacks. An attack can be triggered by exercise, exposure to smoke, mold, allergens like pet dander, and air pollution such as diesel exhaust.

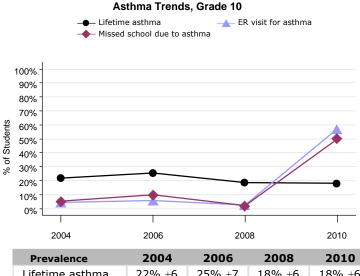


In 2010, 50% of 10th graders in our s missed school because of asthma.

Lifetime Asthma Compared to the State, All Grades, 2010







Lifetime asthma	22% ±6	25% ±7	18% ±6	18% ±6
ER visit for asthma	4% ±3	6% ±4	3% ±3	57% ±49
Missed school due to asthma	5% ±3	$10\%\ \pm 5$	2% ±2	50% ±45

All youth with asthma should have a written asthma action plan to follow in the event of an attack.

Asthma can be controlled by avoidance of asthma triggers, regular health care visits, compliance with medication schedules, and maintaining appropriate weight.

For More Information:

- Visit the Asthma Program's website at:www.doh.wa.gov/cfh/asthma
- · Washington Asthma Initiative's website at: www.alaw.org/asthma/washington_asthma_initiative

Prevalence is displayed with 95% confidence intervals (as \pm or black bar |) *indicates a significant change from the previous year or a significant difference between state and local results, p<0.05

Washington HYS results generated at AskHYS net on 06-20-2013



Community Protective Factors for Meadowdale High School (Edmonds School District)

Year: 2010

Grade: 10

Gender: Both

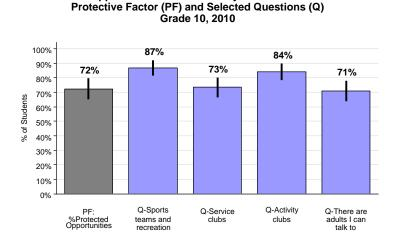
Number of Students Surveyed: 310

Background:

- · Kids living in high-risk environments can be protected from problem behaviors by positive relationships with adults who care about their healthy development.
- · Providing opportunities for involvement in positive and healthy activities helps communities promote youth development.

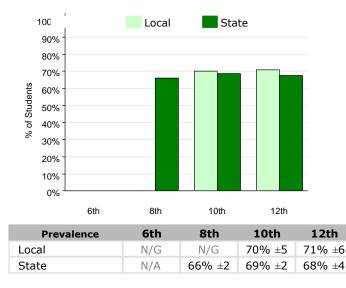
For More Information:

- · Parents, schools, kids, and communities can work together to keep youth safe. To see a list of prevention organizations in your county, go to the Start Talking Now website: www.starttalkingnow.org.
- · For free guides on preventing alcohol and other drug use, call the ADAI Clearinghouse at the University of Washington: 206-221-8325, or adaiclearinghouse.org
- Parents can find prevention tips at The Partnership at DrugFree.org website: www.drugfree.org

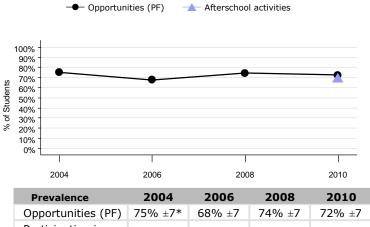


Opportunities for Community Involvement

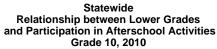
Participate in Afterschool Activities All Grades, 2010

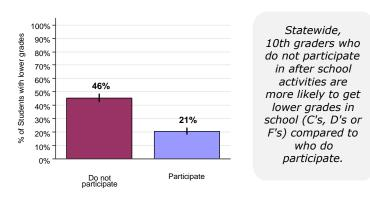


Community Protective Factor (PF) and Afterschool Activity Trends Grade 10, 2010



Participation in afterschool activities	N/S	N/S	N/S	70% ±5





Prevalence is displayed with 95% confidence intervals (as \pm or black bar |) *indicates a significant change from the previous year or a significant difference between state and local results, p<0.05

Washington HYS results generated at AskHYS.net on 06-20-2013



Community Risk Factors for Meadowdale High School (Edmonds School District)

Year: 2010

Gender: Both

Number of Students Surveyed:

310

Background:

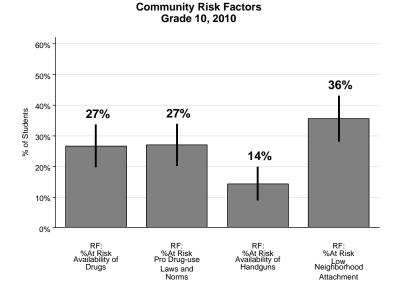
- · Research shows that the risk factors measured by the Healthy Youth Survey are linked to adolescent substance use, delinquency, violence, school dropout, and other risky health behaviors.
- . The more risk factors a youth is exposed to, the more likely it is that she or he will engage in problem behaviors.

For More Information:

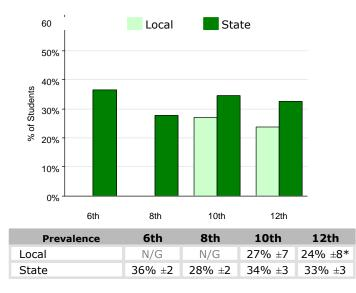
- · Parents, schools, kids, and communities can work together to keep youth safe. To see a list of prevention organizations in your county, go to the Start Talking Now website: www.starttalkingnow.org.
- For free guides on preventing alcohol and other drug use, call the ADAI Clearinghouse at the University of Washington: 206-221-8325, or adaiclearinghouse.org.

· Parents can find prevention tips at The Partnership at DrugFree.org website: www.drugfree.org

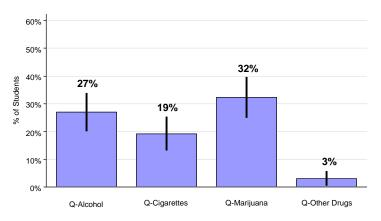
Grade: 10



Laws and Norms Favorable to Drug Use (RF) All Grades, 2010

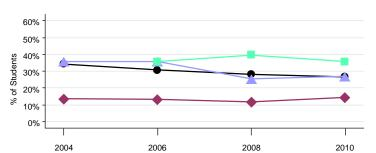


Availability of Drugs, Selected Questions (Q) Percent reporting "very easy to get" Grade 10, 2010



Community Risk Factors Trends, Grade 10





Prevalence	2004	2006	2008	2010
Availability of Drugs (RF)	34% ±8*	31% ±7	28% ±7	27% ±7
Pro Drug-use Laws (RF)	36% ±8	36% ±8	26% ±7*	27% ±7
Availability of Handguns (RF)	14% ±5	13% ±5	12% ±5	14% ±5
Low Neighborhood Attachment (RF)	N/S	36% ±8	40% ±8	36% ±8

Prevalence is displayed with 95% confidence intervals (as \pm or black bar |) *indicates a significant change from the previous year or a significant difference between state and local results, p<0.05

Washington HYS results generated at AskHYS net on 06-20-2013



Current Substance Use for Meadowdale High School (Edmonds School District)

Year: 2010

Grade: 10

Gender: Both

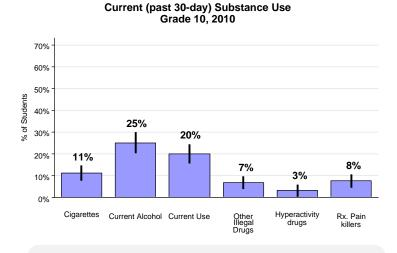
Number of Students Surveyed:

Background:

- · Parents are the primary influence on their children's decision to use alcohol, tobacco, and other drugs.
- · Brain development continues into the early twenties. The growing brain is more vulnerable to long-term impact from alcohol and other drugs.

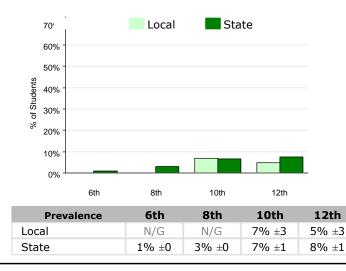
For More Information:

- · Parents, schools, kids, and communities can work together to keep youth safe. To see a list of prevention organizations in your county, go to the Start Talking Now website: www.starttalkingnow.org.
- For free guides on preventing alcohol and other drug use, call the ADAI Clearinghouse at the University of Washington: 206-221-8325, or adaiclearinghouse.org.
- · Parents can find preventative tips at the Start Talking Now website, and www.drugfree.org.
- · For 24 hour help for mental health, substance abuse and problem gambling, call 1-866-789-1511 or visit www.waRecoveryHelpLine.org



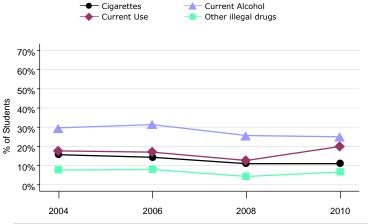
In 2010, 3% of 10th graders in our s took pain killers from home or someone else's home without permission.



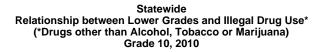


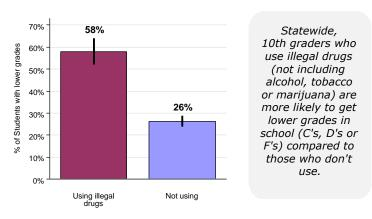
Current Substance Use Trends, Grade 10

310



Prevalence	2004	2006	2008	2010
Cigarettes	$16\% \ \pm 4$	14% ±4	11% ±4	11% ±4
Current Alcohol	30% ±5	31% ±5	26% ±5	25% ±5
Current Use	$18\% \ \pm 4$	17% ±4	13% ±4	20% ±5*
Other illegal drugs	8% ±3	8% ±3	5% ±2	7% ±3





Prevalence is displayed with 95% confidence intervals (as \pm or black bar |) *indicates a significant change from the previous year or a significant difference between state and local results, p<0.05

Washington HYS results generated at AskHYS net on 06-20-2013



Depression and Suicide for Meadowdale High School (Edmonds School District)

Year: 2010

Gender: Both

Number of Students Surveyed: 310

Background:

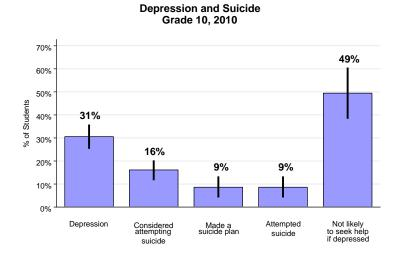
· Suicide is the second leading cause of death for Washington teens 15-19 years old.

Grade: 10

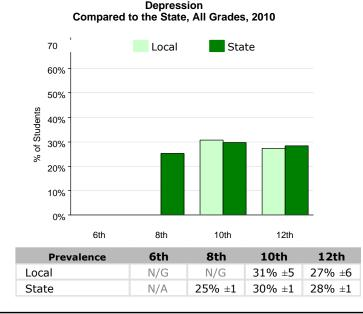
- · Most youth suicides occur at home.
- · Depression is a feeling of sadness, helplessness and hopelessness that lingers over time. Untreated it can lead to alcohol abuse and even suicide.

For More Information:

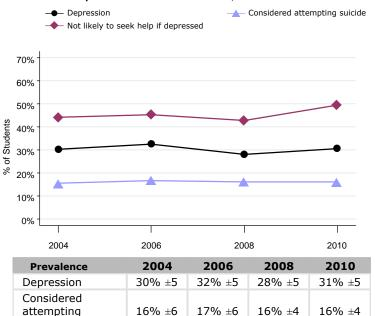
- · Visit the Washington State Youth Suicide Prevention Program Website: www.yspp.org
- National Suicide Prevention Hotline 1-800-273-TALK(8255) or www.suicidepreventionlifeline.org



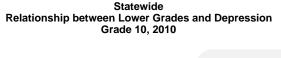
In 2010, 31% of 10th graders in our s state felt so sad or hopeless for 2 weeks or more that they stopped doing their usual activities.

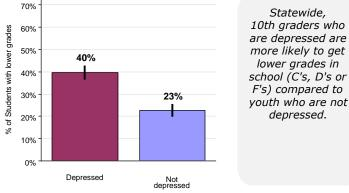


Depression and Suicide Trends, Grade 10



suicide				
Not likely to seek help if depressed	44% ±10	45% ±10	43% ±10	49% ±11





Prevalence is displayed with 95% confidence intervals (as \pm or black bar |) *indicates a significant change from the previous year or a significant difference between state and local results, p<0.05

Washington HYS results generated at AskHYS.net on 06-20-2013



Dietary Behaviors for Meadowdale High School (Edmonds School District)

Year: 2010

Grade: 10

Gender: Both

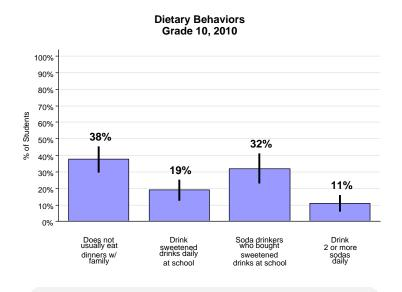
Number of Students Surveyed: 310

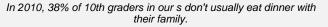
Background:

- · A nutritious diet can reduce major risk factors for chronic disease such as obesity, high blood pressure, and high blood cholesterol.
- · Poor nutrition has the potential to affect the growth, development and health status of children and adolescents.
- · Individual food choices are made within the context of the family and the community.
- In order to be able to choose a nutritious diet, an affordable supply of health-promoting foods must be available.

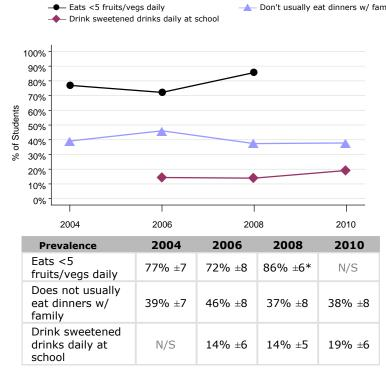
For More Information:

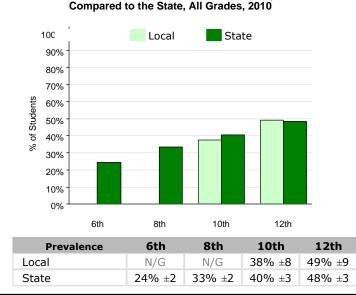
· Visit the Washington State Nutrition, Physical Activity and Obesity Prevention Program website: www.doh.wa.gov/cfh/nutritionpa



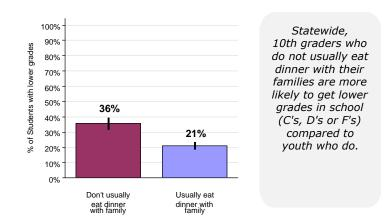


Does Not Usually Eat Dinners with Family





Statewide **Relationship between Lower Grades** and Usually Eating Dinner with Family Grade 10, 2010



Prevalence is displayed with 95% confidence intervals (as \pm or black bar |) *indicates a significant change from the previous year or a significant difference between state and local results, p<0.05

Washington HYS results generated at AskHYS.net on 06-20-2013

Missing codes: S = result suppressed due to insufficient reporting from students of schools; N/P = location did not participate in the survey this year; N/G = grade not available; N/S = question was not surveyed this year; N/A = question was not asked of this grade; NB/G = this gender was not at this location

Dietary Behavior Trends, Grade 10

Don't usually eat dinners w/ family



Family Protective Factors for Meadowdale High School (Edmonds School District)

Year: 2010

Grade: 10

Gender: Both

Number of Students Surveyed:

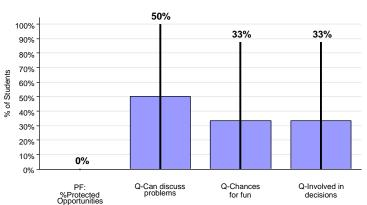
310

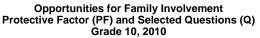
Background:

- · Children who are attached to positive families are less likely to develop problems in adolescence.
- When parents set clear and healthy standards for children's behavior, when they are widely and consistently supported, and when the consequences for not following the standards are consistent, young people are more likely to make healthy choices.

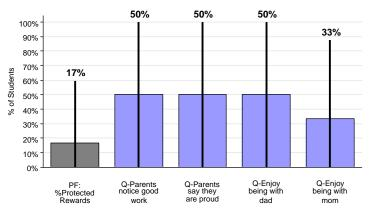
For More Information:

- · Parents, schools, kids, and communities can work together to keep youth safe. To see how State and local partners are addressing these issues, see listings on the AskHYS homepage.
- For free guides on preventing alcohol and other drug use, call the ADAI Clearinghouse at the University of Washington: 206-221-8325, or adaiclearinghouse.org.
- · For non-State resources, parents can go to www.drugfree.org.

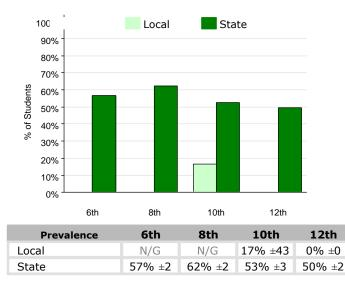




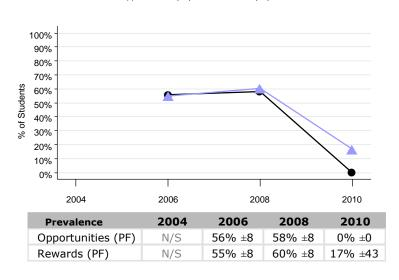
Rewards for Family Involvement Protective Factor (PF) and Selected Questions (Q) Grade 10, 2010



Rewards for Family Involvement Protective Factor (PF), All Grades, 2010



Family Protective Factor Trends, Grade 10 — Opportunities (PF) </u> Rewards (PF)



Prevalence is displayed with 95% confidence intervals (as \pm or black bar |) *indicates a significant change from the previous year or a significant difference between state and local results, p<0.05

Washington HYS results generated at AskHYS net on 06-20-2013



Bullying and Harassment for Meadowdale High School (Edmonds School District)

Year: 2010

Grade: 10

Gender: Both

Number of Students Surveyed:

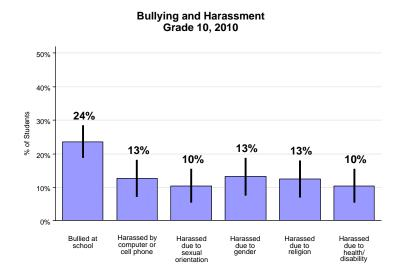
310

Background:

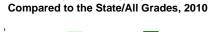
- All Washington schools must implement model policies and procedures that prohibit harassment, intimidation and bullying.
- · Bullying is when an aggressor says or does nasty or unpleasant things to a targeted student. It is also bullying when targeted students are teased repeatedly in ways they don't like.
- · Students who report being bullied also report getting lower grades in school.
- · Researchers have identified evidence-based programs that reduce bullying and build positive school climates.

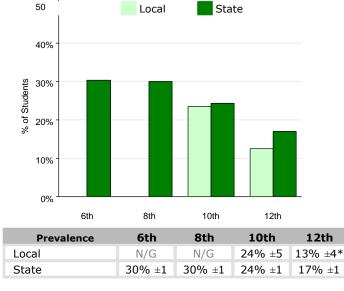
For More Information:

• School Safety Center, sponsored by the Office of Superintendent of Public Instruction at: www.k12.wa.us/safetycenter.

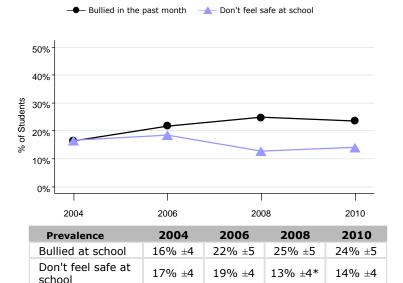


Bullied in Past Month

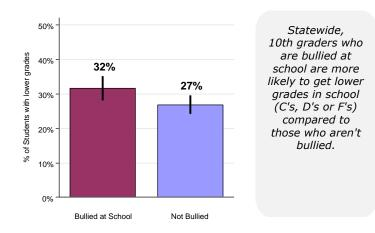




Bullying and Harassment Trends, Grade 10



Statewide **Relationship between Lower Grades and Bullying** Grade 10, 2010



Prevalence is displayed with 95% confidence intervals (as \pm or black bar |) *indicates a significant change from the previous year or a significant difference between state and local results, p<0.05

Washington HYS results generated at AskHYS.net on 06-20-2013



Current Marijuana Use for Meadowdale High School (Edmonds School District)

Year: 2010

Gender: Both

Number of Students Surveyed:

Background:

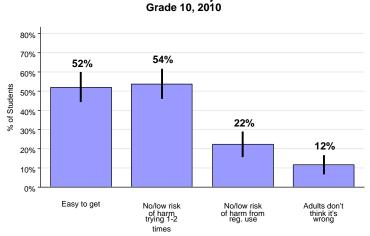
- · Smoking marijuana affects neuropsychological functioning, such as hand-eye coordination, reaction time, and memory.
- · Marijuana potency appears to have increased over time.
- · The earlier someone starts using marijuana, the greater their vulnerability to addiction and psychiatric disorders.

For More Information:

- · Parents, schools, kids, and communities can work together to keep youth safe. To see a list of prevention organizations in your county, go to the Start Talking Now website: www.starttalkingnow.org.
- For free guides on preventing alcohol and other drug use, call the ADAI Clearinghouse at the University of Washington: 206-221-8325, or adaiclearinghouse.org
- · Parents can find prevention tips at The Partnership at DrugFree.org website: www.drugfree.org

Grade: 10

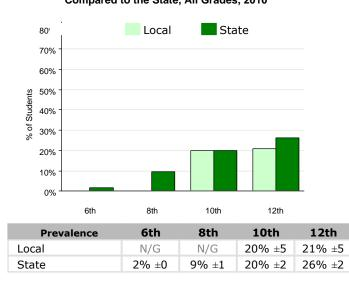
• For 24 hour help for mental health, substance abuse and problem gambling, call 1-866-789-1511 or visit www.waRecoveryHelpLine.org



Attitudes about Marijuana Use

In 2010, 22% of 10th graders in our s thought there was little or no

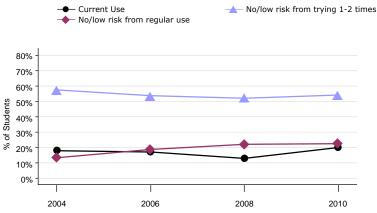
risk of using marijuana regularly.



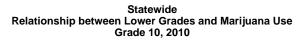
Current Marijuana Use Compared to the State, All Grades, 2010

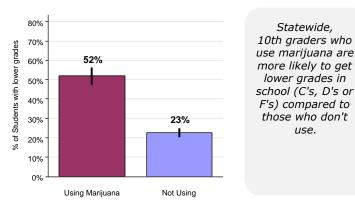
Current Marijuana Use and Perception of Harm Trends Grade 10

310



Prevalence	2004	2006	2008	2010
Current Use	$18\% \ \pm 4$	17% ±4	13% ±4	20% ±5*
No/low risk from trying 1-2 times	57% ±8	53% ±8	52% ±8	54% ±8
No/low risk from regular use	13% ±6	19% ±6	22% ±7	22% ±7





Prevalence is displayed with 95% confidence intervals (as \pm or black bar |) *indicates a significant change from the previous year or a significant difference between state and local results, p<0.05

Washington HYS results generated at AskHYS.net on 06-20-2013



Year: 2010

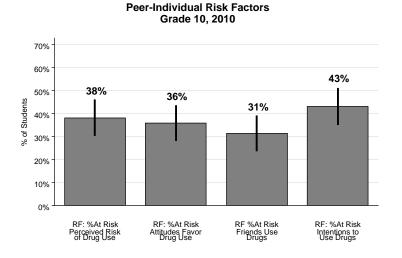
Grade: 10

Gender: Both

Number of Students Surveyed: 310

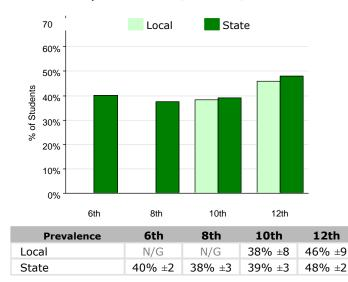
Background:

- · Research shows that the risk factors measured by the Healthy Youth Survey are linked to adolescent substance use, delinquency, violence, school dropout, and other risky health behaviors.
- · The attitudes kids have about drug use strongly influence the likelihood they will use drugs. Families and communities should model health attitudes and choices.



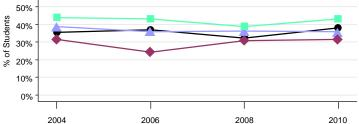
In 2010, 36% of 10th graders in our s were at risk for favorable attitudes towards drugs.

Perceived Risk of Drug Use (RF) Compared to the State, All Grades, 2010



Peer-Individual Risk Factor Trends Gradexxx 10





Prevalence	2004	2006	2008	2010
Perceived Risk of Drug Use (RF)	36% ±8	37% ±8	32% ±8	38% ±8
Attitudes Favor Drug Use (RF)	39% ±8	36% ±8	36% ±8	36% ±8
Friends Use Drugs (RF)	32% ±8	24% ±7	31% ±8	31% ±8
Intentions to Use Drugs (RF)	44% ±8	43% ±8	39% ±8	43% ±8

From 2008 to 2010, there has been no change in the perceived risk of drug use among 10th graders in our s.

For More Information:

- Parents, schools, kids, and communities can work together to keep youth safe. To see how State and local partners are addressing these issues, see listings on the www.AskHYS.net homepage.
- · For free guides on preventing alcohol and other drug use, call the ADAI Clearinghouse at the University of Washington: 206-221-8325, or adaiclearinghouse.org.
- · For non-State resources, parents can go to www.drugfree.org.

Prevalence is displayed with 95% confidence intervals (as \pm or black bar |) *indicates a significant change from the previous year or a significant difference between state and local results, p<0.05

Washington HYS results generated at AskHYS.net on 06-20-2013



Peer-Individual Protective Factors for Meadowdale High School (Edmonds School District)

Year: 2010

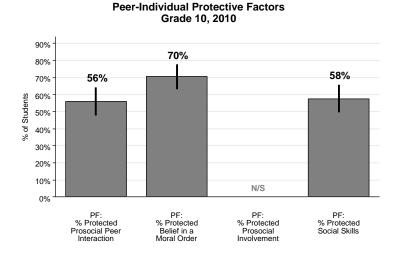
Grade: 10

Gender: Both

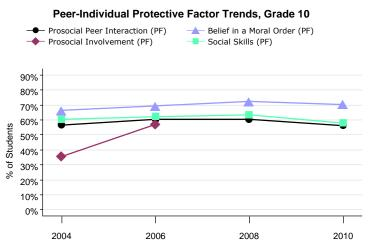
Number of Students Surveyed: 310

Background:

- · Kids are strongly influenced by their peers. Parents need to know who their children's friends are, where they are and what they are doing.
- · Kids who have skills and opportunities to be involved in prosocial activities are less likely to engage in risky behaviors.



In 2010, 56% of 10th graders in our s were protected by interactions with prosocial peers.



Prevalence	2004	2006	2008	2010
Interaction with Prosocial Peers (PF)	57% ±8	61% ±8	61% ±8	56% ±8
Belief in a Moral Order (PF)	66% ±8	69% ±7	72% ±7	70% ±7
Prosocial Involvement (PF)	36% ±8	57% ±8*	N/S	N/S
Social Skills (PF)	$60\% \pm 8$	62% ±8	63% ±8	$58\% \ \pm 8$

From 2008 to 2010, there has been no change in protection by interactions with prosocial peers among 10th graders in our s.

For More Information:

- · Parents, schools, kids, and communities can work together to keep youth safe. To see a list of prevention organizations in your county, go to the Start Talking Now website: www.starttalkingnow.org
- For free guides on preventing alcohol and other drug use, call the ADAI Clearinghouse at the University of Washington: 206-221-8325, or adaiclearinghouse.org.
- · Parents can find prevention tips at The Partnership at DrugFree.org website: www.drugfree.org

Interaction with Prosocial Peers (PF) All Grades, 2010

Chat

1 • • • • •

80% - 70% - 60% - 2 ⁹ 50% -	
60%	
मु 50% -	
st 50% - 99 50% - 50 40% - 50 20% -	
× 30% -	
20% -	
10%	
0%	
6th 8th 10th 12th	
Prevalence 6th 8th 10th 12th	h
Local N/G N/G 56% ±8 60%	±9
State N/A 57% ±3 57% ±4 55%	±3

Prevalence is displayed with 95% confidence intervals (as \pm or black bar |) *indicates a significant change from the previous year or a significant difference between state and local results, p<0.05

Washington HYS results generated at AskHYS.net on 06-20-2013



Physical Activity for Meadowdale High School (Edmonds School District)

Year: 2010

Grade: 10

Gender: Both

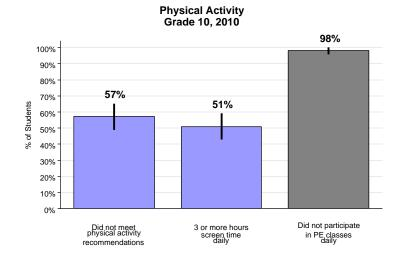
Number of Students Surveyed:

Background:

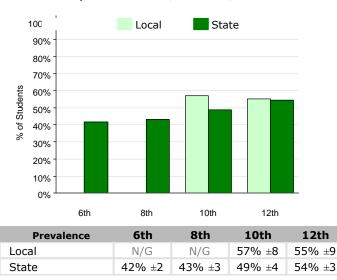
- · Regular physical activity reduces rates of obesity and serious diseases, helps people maintain a healthy body weight and improves quality of life.
- The Dietary Guidelines for Americans and the National Association for Sport & Physical Education recommend that children and adolescents participate in at least 60 minutes of physical activity most days of the week, preferably daily.
- · One challenge to being more physically active is the amount of recreational screen time spent on sedentary activities such as watching TV, playing video games or using a computer for fun.
- · Many social and environmental factors influence the decision to be active. Successful strategies to promote physical activity include educating individuals and developing policies to create environments that support being physically active.

For More Information:

Visit the Washington State Nutrition, Physical Activity and Obesity Prevention Program website: www.doh.wa.gov/cfh/nutritionpa



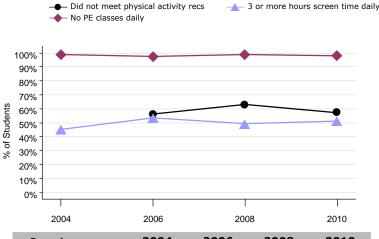
In 2010, 57% of 10th graders in our s did not meet the recommendations for 60 minutes of physical activity daily.




Did Not Meet Recommendations for Physical Activity Compared to the State, All Grades, 2010

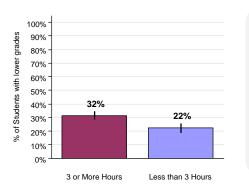
Physical Activity Trends, Grade 10

310



Prevalence	2004	2006	2008	2010
Did not meet physical activity recs	N/S	56% ±8	63% ±8	57% ±8
3 or more hours screen time daily	45% ±8	53% ±8	49% ±8	51% ±8
Did not participate in PE classes daily	99% ±2	97% ±3	99% ±2	98% ±2





Statewide, 10th graders who spend 3 or more hours of screen time daily are more likely to get lower grades in school (C's, D's or F's) compared to youth who spend less than 3 hours.

Prevalence is displayed with 95% confidence intervals (as \pm or black bar |) *indicates a significant change from the previous year or a significant difference between state and local results, p<0.05

Washington HYS results generated at AskHYS.net on 06-20-2013



School Protective Factors for Meadowdale High School (Edmonds School District)

Year: 2010

Grade: 10

Gender: Both

Number of Students Surveyed:

310

Background:

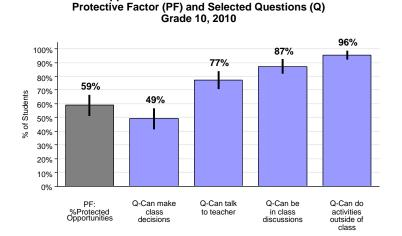
- · Research has identified a unique set of factors that protect youth from substance use, delinquency, violence, pregnancy, and school dropout.
- · Students that experience protective factors, such as opportunities and rewards for school involvement, are more protected from problems and more likely to be academically successful.
- · Researchers have identified best practice programs that can increase protective factors and build supportive school cultures.

For More Information:

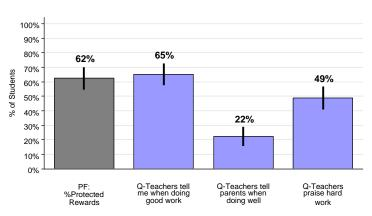
· Information about school risk factors at: captus.samhsa.gov/western.

Opportunities for School Involvement

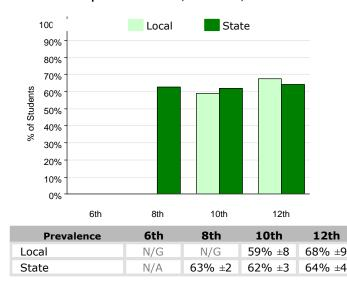
· Information about supportive learning environments, sponsored by the Office of Superintendent of Public Instruction at: www.k12.wa.us/LearningTeachingSupport.



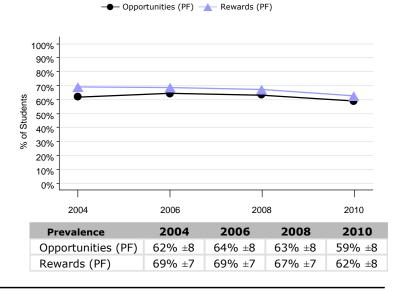
Rewards for School Involvement Protective Factor (PF) and Selected Questions (Q) Grade 10, 2010



Opportunities for School Involvement Compared to the State, All Grades, 2010



School Protective Factor Trends, Grade 10



Prevalence is displayed with 95% confidence intervals (as \pm or black bar |) *indicates a significant change from the previous year or a significant difference between state and local results, p<0.05

Washington HYS results generated at AskHYS net on 06-20-2013



School Risk Factors for Meadowdale High School (Edmonds School District)

Year: 2010

Grade: 10

Gender: Both

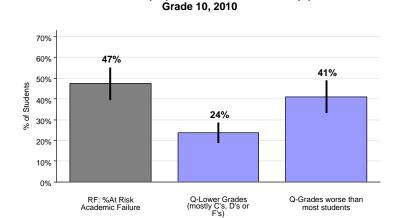
Number of Students Surveyed: 310

Background:

- · Research has identified a unique set of factors that put youth at risk for substance use, delinquency, violence, pregnancy, and school dropout.
- · Students that experience risk factors, such as academic failure and lack of commitment to school, are at greater risk of problems.
- Students in schools with high levels of risk and even moderate substance use are less likely to meet mathematics, reading and writing standards.
- Researchers have identified best practice programs that can decrease risk factors and build supportive school culture.

For More Information:

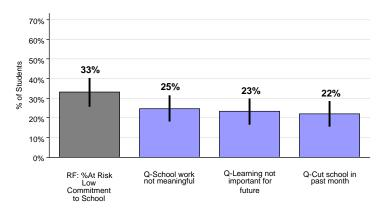
· Information about supportive learning environments, sponsored by the Office of Superintendent of Public Instruction at: www.k12.wa.us/LearningTeachingSupport.

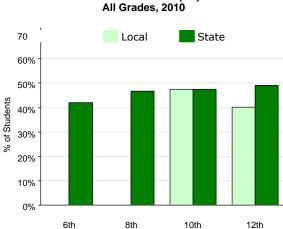


Academic Failure

Risk Factor (RF) and Selected Questions (Q)

Low Commitment to School Risk Factor (RF) and Selected Questions (Q) Grade 10, 2010

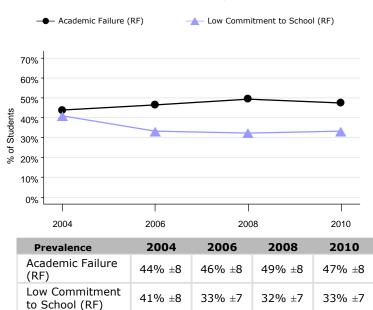




Academic Failure (RF)

6th	8th	10th	12th
N/G	N/G	47% ±8	40% ±9
42% ±2	47% ±2	47% ±2	49% ±2
	N/G	N/G N/G	

School Risk Factor Trends, Grade 10



Prevalence is displayed with 95% confidence intervals (as \pm or black bar |) *indicates a significant change from the previous year or a significant difference between state and local results, p<0.05

Washington HYS results generated at AskHYS.net on 06-20-2013



Sexual Behavior for Meadowdale High School (Edmonds School District)

Year: 2010

Grade: 10

Gender: Both

Number of Students Surveyed: 310

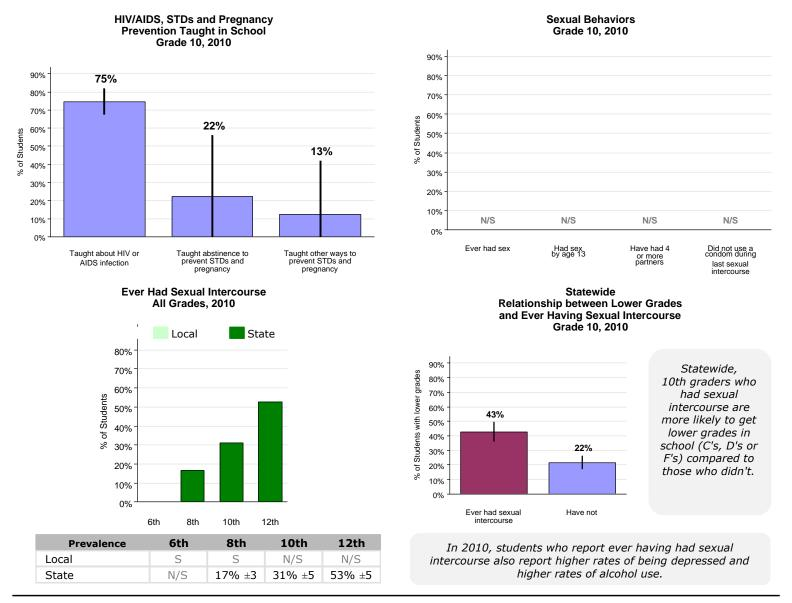
Background:

- All Washington schools must offer HIV/AIDS prevention education each year starting no later than the 5th grade. (RCW 28A.230.070)
- The Healthy Youth Act provides a framework for those districts that choose to provide sexual health education. (RCW 28A.300.475)
- DOH and OSPI jointly developed Guidelines for Sexual Health Information and Disease Prevention at: www.k12.wa.us/HIVSexualhealth/pubdocs/SexEdGuidelines011005.pdf
- · Research-based and evidence-based programs can significantly delay first intercourse, decrease sexual risk taking, and increase condom and contraceptive use.

For More Information:

• HIV and Sexual Health Education, sponsored by the Office of Superintendent of Public Instruction at: www.k12.wa.us/HIVSexualhealth

Questions about sexual behaviors and teaching STD and pregnancy prevention were only included at the discretion of school districts. Local results may be missing or may not reflect a representative sample of all students in the community. Schools may want to consider asking these questions in the future.



Prevalence is displayed with 95% confidence intervals (as \pm or black bar |) *indicates a significant difference between state and local results, p<0.05

Washington HYS results generated at AskHYS.net on 06-20-2013



Tobacco Use for Meadowdale High School (Edmonds School District)

Year: 2010

Grade: 10

Gender: Both

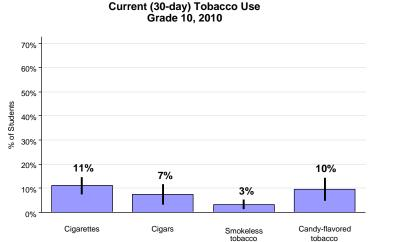
Number of Students Surveyed: 310

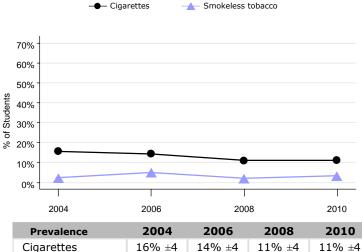
Background:

- · In Washington State, 45 youth start smoking cigarettes each day.
- One in three of all youth smokers will die prematurely from a smoking-caused disease.
- · Smoking is associated with the increased risk of drug use and low academic performance.

For More Information:

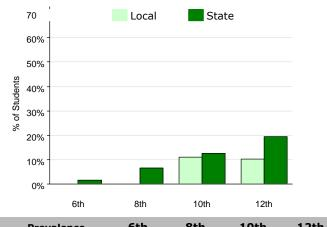
- The Washington State Department of Health Tobacco Prevention and Control Program funds a comprehensive statewide tobacco prevention program to reduce the initiation of youth smoking and help current smokers quit. Visit the Tobacco Program's website at: http://www.doh.wa.gov/tobacco
- For 24 hour help for mental health, substance abuse and problem gambling, call 1-866-789-1511 or visit www.waRecoveryHelpLine.org



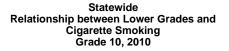


Tobacco Use Trends, Grade 10

Cigarette Smoking					
Compared to the State, All Grades, 2010					

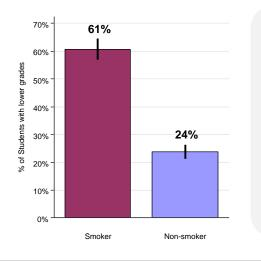


Prevalence	6th	8th	10th	12th
Local	N/G	N/G	$11\% \pm 4$	$10\% \pm 4*$
State	2% ±0	7% ±1	13% ±2	20% ±3



3% ±2

 $5\% \ \pm 2$



Smokeless

tobacco

Statewide, 10th graders who smoke cigarettes are more likely to get lower grades in school (C's, D's or F's) compared to non-smokers.

2% ±2

3% ±2

Prevalence is displayed with 95% confidence intervals (as \pm or black bar |) *indicates a significant change from the previous year or a significant difference between state and local results, p<0.05

Washington HYS results generated at AskHYS.net on 06-20-2013



Unintentional Injury for Meadowdale High School (Edmonds School District)

Year: 2010

Grade: 10

Gender: Both

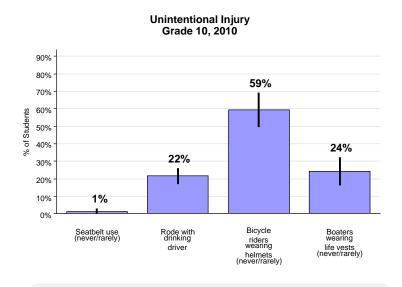
Number of Students Surveyed: 310

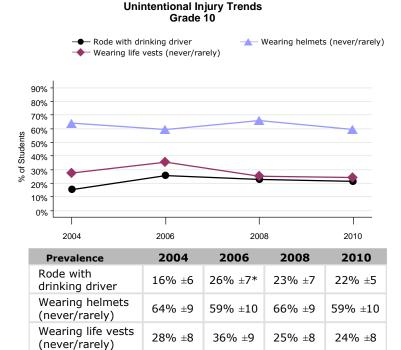
Background:

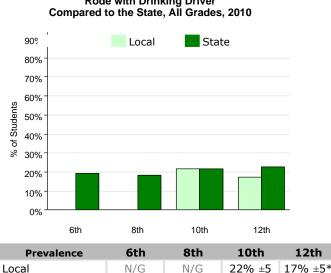
- · Unintentional injury is the leading cause of death among youth. Motor vehicle crashes are the most common cause.
- · Unintentional injuries are caused by behaviors such as not wearing a seatbelt, drinking and driving, riding with a drunk driver, riding a bike or motorcycle without a helmet, or not wearing a life jacket.
- · Most unintentional injuries are not accidents because they can be prevented. Alcohol and other substances impair one's judgment and may contribute to injuries and even death.

For More Information:

Visit the Washington State Injury and Violence Prevention Website at: www.doh.wa.gov/hsga/emstrauma/injury

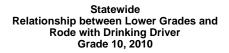


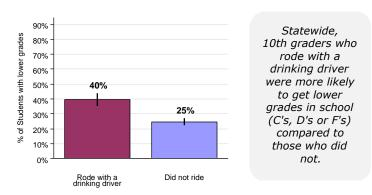




Rode with Drinking Driver

In 2010, 59% of 10th graders in our s who rode a bicycle in the past month rarely or never wore a helmet.





19% ±2

State

Prevalence is displayed with 95% confidence intervals (as \pm or black bar |) *indicates a significant change from the previous year or a significant difference between state and local results, p<0.05

 $18\% \pm 1$

22% ±2

23% ±2

Washington HYS results generated at AskHYS.net on 06-20-2013



Weight and Obesity for Meadowdale High School (Edmonds School District)

Year: 2010

Grade: 10

Gender: Both

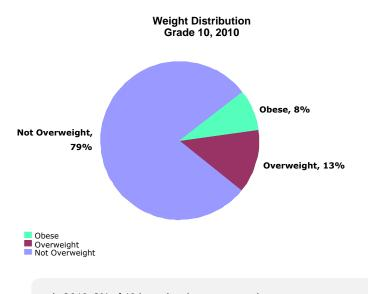
Number of Students Surveyed: 310

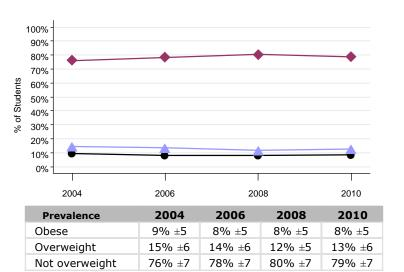
Background:

- · Youth who have fewer opportunities for physical activity and increased time spent in sedentary activities such as watching television and using computers are more likely to be overweight.
- · Factors that contribute to overweight among youth include eating fewer meals at home, viewing more food advertisements targeting youth, and increased food portion sizes.
- · To be successful in reducing obesity among youth, governments, communities and people need to work together to create environments that support healthy diets and opportunities for physical activity.

For More Information:

· Visit the Washington State Nutrition, Physical Activity and Obesity Prevention Program website: www.doh.wa.gov/cfh/nutritionpa





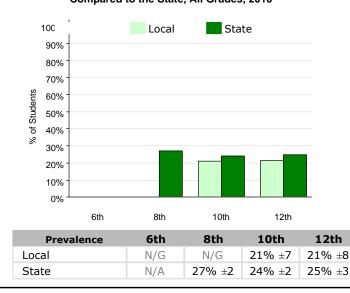
Weight Distribution Trends, Grade 10

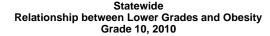
Overweight

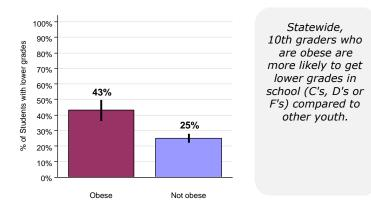
– Obese

In 2010, 8% of 10th graders in our s were obese.

Obese or Overweight Compared to the State, All Grades, 2010







Prevalence is displayed with 95% confidence intervals (as \pm or black bar |) *indicates a significant change from the previous year or a significant difference between state and local results, p<0.05

Washington HYS results generated at AskHYS net on 06-20-2013



Violent Behaviors and School Safety for Meadowdale High School (Edmonds School District)

Year: 2010

Grade: 10

Gender: Both

Number of Students Surveyed: 310

Background:

- · Washington schools are required to have a comprehensive school safety plan that includes: prevention, intervention, all-hazards/crisis response, and post crisis recovery (RCW 28A.320.125).
- Schools referral systems that encourage students to report threats will help prevent violent incidents.
- · Creating a supportive learning environment is critical for student academic achievement.
- · School safety requires the commitment of staff, students, parents and the community. Researchers have identified best practice programs that can address negative student behaviors and build positive school culture.

For More Information:

100

90%

80%

70%

60% 50% 40%

20%

10%

0%

Prevalence

6th

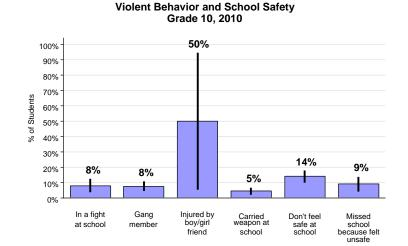
of Students

% 30%

Local

State

- School Safety Center, sponsored by the Office of Superintendent of Public Instruction: www.k12.wa.us/safetycenter
- · Washington State Department of Health Injury and Violence Prevention Program website: www.doh.wa.gov/hsga/emstrauma/injury



Carried a Weapon at School Compared to the State, All Grades, 2010

State

10th

8th

N/G

5% ±1

12th

12th

4% ±2*

7% ±1

10th

5% ±2

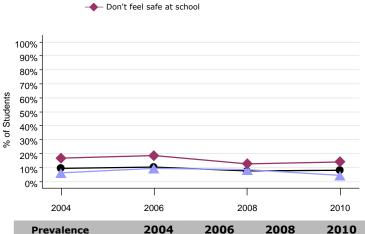
7% ±1

Local

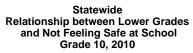
Violent Behavior and School Safety Trends, Grade 10

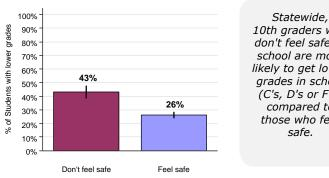
Carried weapon at school

In a fight at school



Prevalence	2004	2006	2008	2010
In a fight at school	$10\%\ \pm 5$	$10\% \pm 5$	8% ±4	8% ±4
Carried weapon at school	6% ±3	9% ±3	9% ±3	5% ±2*
Don't feel safe at school	17% ±4	19% ±4	13% ±4*	14% ±4





¹⁰th graders who don't feel safe at school are more likely to get lower grades in school (C's, D's or F's) compared to those who feel

8th

6th

N/G

3% ±0

Prevalence is displayed with 95% confidence intervals (as \pm or black bar |) *indicates a significant change from the previous year or a significant difference between state and local results, p<0.05

Washington HYS results generated at AskHYS.net on 06-20-2013